


Visa and Registration Centre Office of Internationalisation

VISA & REGISTRATION Highlights



MIGRATION CARD

Republi	c of Belarus			_											_
	ионная карта		рия rial												
Migratio	on Card	Ns													
	ия/Surname nily name)		T	П		T	T	T	T	T	Γ				T
Имя/Gi	ven name(s)			\Box				T	T	T					T
Отчест	во/Patronymic								Τ					10	
Дата ро	Пол/Sex														
День	Месяц		од		My	/ж/1	Male	e [Ų.	Ж	(ен	/Fe	em	ale	
Day	Month	Y	ear		Гражданство/Nationality										у
	r удостоверяющи or other ID	Номер визы/ Visa number													
Ш		PARTIE AL	ть)		еден							лиц	a, c		плия
Purpose о Служебн Коммерч Учеба/Еd Частный/	ита (нужное подче of travel (to be unde ый/Official, Туризм еский/Business lucation, Работа/Ei Private, Транзит/Т ебывания/Dura	Tour mploy ransi	rism, ymer t	ny nt —	R, (OT HKT/Na	чест	BO) (риз	oers Ders	ckor on c	or c	omp	any	, loc	ality
Purpose о Служебн Коммерч Учеба/Еd Частный/	of travel (to be unde ый/Official, Туризм еский/Business lucation, Работа/Ег	Tour mploy ransi	rism, ymer t	ny nt —	R, (OT HKT/Na	чест	BO) (риз	oers Ders	ckor on c	or c	omp	any		ality
Purpose о Служебн Коммерч Учеба/Еd Частный/	of travel (to be undo ый/Official, Туризм еский/Business lucation, Работа/Ег Private, Транзит/Т	mploy ransi	rism, ymer t of s	tay	R, (OT HKT/Na	ime (BO) of ho	þиз st p	pers	оп о	TIMC	omp	any	, loc	ality






Passport control






Always keep it with you





Departure





Education

must be underlined as a purpose of entry



REGISTRATION

WHEN TO APPLY?



On the next day upon arrival

WHAT DOCUMENTS?



- ✓ copy of passport (all pages with marks, stamps, visas) including visa
 - ✓ copy of migration card
- ✓ additional documents may be required (an HSE request)

WHEN TO PICK IT UP?



in 5 working days after submitting

Фамилия	Л	0	У	P	E	H	C		C	M	И	T	Ш	L		L	Ш		J	L	L	 Ш			Ш		L		Ш	u		┙.	
Имя, отчество	Г	Α	P	Ρ	И		Г				Ē					Е			T	I	Г												
Гражданст подданств		C	Ш	Α	Ē	Ē	Ē	Ö			Ē			Ē		Ë			Ϊ	Ï	ľ		j			Ö	Ē			Ï			
Дата рождения:	40	спо	2	4	M	сяц	0	1	rog	1	9	5	5				non.		Myx	ской	X	ж	ено	cosi									
Документ,	vaoc	тове	oexo	1150	n nu	NHO	The	Вил	П	Α	С	п	0	P	Т		m		76	ери	Œ	m		No	2	3	5	7	8	8	9	T	٦
в установл	тенно	M DO	pag	pre y	ge;	ONN	по	приб	Sum	94.0	Mec	to m	ребе	.03	MR	no a	дрес	y.	- 6					alie.									
Область, и республик	рай, а, А)															Ď	I	I	I	L											I	
Район					L		L													L	L						L					J	
Город или населенны	друг ий пу	ой нкт	М	0	C	K	В	Α						C		Ľ			I	Γ	L		j										
Virinta	C	0	Л	Н	Ε	4	Н	0	Γ	0	P	С	К	A	Я				I	L	Г												
Дом 3	I			Koj	prnyc	4	E			c	тро	DHAMO				C	ю	варти	pa 1	9	0												
					200	0	9		200	1	2	год	2	0	1	1																	

HOW TO APPLY FOR REGISTRATION

dormitory



Passport specialist "Passportist"









apartment



Landlord



request form from HSE University

local territorial body of the Russian Ministry of Internal Affairs



REGISTRATION

Original Registration

- ✓ Free of charge and made by a local migration office
- ✓ The address on the registration slip is the same as your place of residence in Russia
- ✓ The dates on the registration slip are the same as the dates of your current visa

Fake Registration

- ✓ Don`t pay for registration
- ✓ The registration slip is made by a third party
- ✓ Different addresses on the registration slip and where you stay in Russia
- ✓ The date of the expiration of your registration is later than your visa expires





TRAVELING ACROSS RUSSIA and YOUR REGISTRATION

ATTENTION!

If you **travel across Russia** and you **get new registration** in hostels, hotels, etc., upon your return to Moscow you **must reapply for registration on the next working day** (for more details see slide "REGISTRATION").

Foreign citizens who violate the immigration regulations shall be subject to a fine and may be deported from Russia on the basis of a court decision

MULTIPLE-ENTRY VISA





WHEN APPLY?

no later than 45 calendar days before your visa expires



HOW TO APPLY?

deliver <u>in person</u> to *Visa* & *Registration Centre*



WHEN TO PICK UP?

Visa & Registration Centre will inform you when it will be ready.

WHAT DOCUMENTS?

- ✓ copy of passport (all pages with marks, stamps, visas)
- ✓ copy of visa
- ✓ migration card (original + copy)
- ✓ registration slip (original + copy of both sides)
- ✓1 color photo 3,5x4,5 cm
- ✓ visa extension fee payment receipt (1600 Rubles)
- ✓ certificate confirming that you are an HSE University student

 for exchange & visiting students request it through online form

 for full-degree students request it from your study office
- ✓ copy of tuition agreement (for visiting and fee-paying degree-seeking students)
- ✓ copy of your quota referral (for quota degree-seeking students, you can get it from your programme coordinator)
 - ✓ enrollment directive (for exchange students, you can get it from your exchange coordinator)

NEW REGISTRATION

As soon as you get your new multiple-entry visa you must apply for new registration at place of your residence immediately.



HSE Visa & Registration Centre: CONTACT DETAILS

for more information please visit our website:

https://visa.hse.ru

Office hours: Monday-Friday, 10:00 am-7:00 pm

Visiting hours:

Monday, Tuesday, Thursday- 03 pm - 06 pm

Wednesday, Friday - 10:00 a.m. -12-00 and 03 pm - 06:00 pm.

If you have questions, please <u>visit our website</u> or/and contact us at:

email: visa-registration@hse.ru

Address: 11 Pokrovsky Boulevard, Building D, D005/D006



НАЦИОНАЛЬНЫЙ ИССЛЕДОВАТЕЛЬСКИЙ УНИВЕРСИТЕТ